SIEMENS

Data sheet 3RB3046-1XW1



Overload relay 32...115 A Electronic For motor protection Size S3, Class 10E Stand-alone installation Main circuit: Straight-through transformer Auxiliary circuit: Screw Manual-Automatic-Reset

product brand name	SIRIUS
product designation	solid-state overload relay
product type designation	3RB3
General technical data	
size of overload relay	S3
size of contactor can be combined company-specific	S3
power loss [W] for rated value of the current at AC in hot operating state	0.6 W
• per pole	0.2 W
insulation voltage with degree of pollution 3 at AC rated value	1 000 V
surge voltage resistance rated value	8 kV
maximum permissible voltage for protective separation	
 in networks with ungrounded star point between auxiliary and auxiliary circuit 	300 V
 in networks with grounded star point between auxiliary and auxiliary circuit 	300 V
 in networks with ungrounded star point between main and auxiliary circuit 	600 V
 in networks with grounded star point between main and auxiliary circuit 	690 V
shock resistance	8g / 11 ms
• according to IEC 60068-2-27	15g / 11 ms; Signaling contact 97 / 98 in position "Tripped": 8g / 11 ms
vibration resistance	1-6 Hz, 15 mm; 6-500 Hz, 20 m/s²; 10 cycles
thermal current	115 A
recovery time after overload trip	
 with automatic reset typical 	3 min
 with remote-reset 	0 min
with manual reset	0 min
reference code according to IEC 81346-2	F
Substance Prohibitance (Date)	03/01/2017
SVHC substance name	Lead - 7439-92-1 Lead monoxide (lead oxide) - 1317-36-8
Weight	225 g
Ambient conditions	
installation altitude at height above sea level maximum	2 000 m
ambient temperature	
during operation	-25 +60 °C
during storage	-40 +80 °C
during transport	-40 +80 °C
temperature compensation	-25 +60 °C
relative humidity during operation	10 95 %
Main circuit	

number of poles for main current circuit	3
adjustable current response value current of the current- dependent overload release	32 115 A
operating voltage • rated value	1 000 V
at AC-3e rated value maximum	1 000 V
operating frequency rated value	50 60 Hz
operational current rated value	115 A
operational current at AC-3e at 400 V rated value	115 A
operating power	40
• for 3-phase motors at 400 V at 50 Hz	18.5 55 kW
• for AC motors at 500 V at 50 Hz	22 75 kW
for AC motors at 690 V at 50 Hz	30 90 kW
Auxiliary circuit	
design of the auxiliary switch	integrated
number of NC contacts for auxiliary contacts	1
• note	for contactor disconnection
number of NO contacts for auxiliary contacts	1
• note	for message "tripped"
number of CO contacts for auxiliary contacts	0
operational current of auxiliary contacts at AC-15	
• at 24 V	4 A
• at 110 V	4 A
• at 120 V	4 A
● at 125 V	4 A
• at 230 V	3 A
operational current of auxiliary contacts at DC-13	
• at 24 V	2 A
● at 60 V	0.55 A
• at 110 V	0.3 A
• at 125 V	0.3 A
at 125 Vat 220 V	0.3 A 0.11 A
• at 220 V	
at 220 V Protective and monitoring functions trip class design of the overload release	0.11 A
at 220 V Protective and monitoring functions trip class	0.11 A CLASS 10E
at 220 V Protective and monitoring functions trip class design of the overload release	0.11 A CLASS 10E
at 220 V Protective and monitoring functions trip class design of the overload release UL/CSA ratings	0.11 A CLASS 10E
at 220 V Protective and monitoring functions trip class design of the overload release UL/CSA ratings full-load current (FLA) for 3-phase AC motor	0.11 A CLASS 10E electronic
at 220 V Protective and monitoring functions trip class design of the overload release UL/CSA ratings full-load current (FLA) for 3-phase AC motor at 480 V rated value	0.11 A CLASS 10E electronic
at 220 V Protective and monitoring functions trip class design of the overload release UL/CSA ratings full-load current (FLA) for 3-phase AC motor at 480 V rated value at 600 V rated value	0.11 A CLASS 10E electronic 115 A 115 A
at 220 V Protective and monitoring functions trip class design of the overload release UL/CSA ratings full-load current (FLA) for 3-phase AC motor at 480 V rated value at 600 V rated value contact rating of auxiliary contacts according to UL	0.11 A CLASS 10E electronic 115 A 115 A
at 220 V Protective and monitoring functions trip class design of the overload release UL/CSA ratings full-load current (FLA) for 3-phase AC motor at 480 V rated value at 600 V rated value contact rating of auxiliary contacts according to UL Short-circuit protection	0.11 A CLASS 10E electronic 115 A 115 A
at 220 V Protective and monitoring functions trip class design of the overload release UL/CSA ratings full-load current (FLA) for 3-phase AC motor at 480 V rated value at 600 V rated value contact rating of auxiliary contacts according to UL Short-circuit protection design of the fuse link	0.11 A CLASS 10E electronic 115 A 115 A
at 220 V Protective and monitoring functions trip class design of the overload release UL/CSA ratings full-load current (FLA) for 3-phase AC motor at 480 V rated value at 600 V rated value contact rating of auxiliary contacts according to UL Short-circuit protection design of the fuse link for short-circuit protection of the main circuit	0.11 A CLASS 10E electronic 115 A 115 A B600 / R300
at 220 V Protective and monitoring functions trip class design of the overload release UL/CSA ratings full-load current (FLA) for 3-phase AC motor at 480 V rated value at 600 V rated value contact rating of auxiliary contacts according to UL Short-circuit protection design of the fuse link for short-circuit protection of the main circuit — with type of coordination 1 required	0.11 A CLASS 10E electronic 115 A 115 A B600 / R300
at 220 V Protective and monitoring functions trip class design of the overload release UL/CSA ratings full-load current (FLA) for 3-phase AC motor at 480 V rated value at 600 V rated value contact rating of auxiliary contacts according to UL Short-circuit protection design of the fuse link for short-circuit protection of the main circuit — with type of coordination 1 required — with type of assignment 2 required	0.11 A CLASS 10E electronic 115 A 115 A B600 / R300 gG: 315 A gG: 315 A
at 220 V Protective and monitoring functions trip class design of the overload release UL/CSA ratings full-load current (FLA) for 3-phase AC motor at 480 V rated value at 600 V rated value contact rating of auxiliary contacts according to UL Short-circuit protection design of the fuse link for short-circuit protection of the main circuit with type of coordination 1 required with type of assignment 2 required for short-circuit protection of the auxiliary switch required	0.11 A CLASS 10E electronic 115 A 115 A B600 / R300 gG: 315 A gG: 315 A
at 220 V Protective and monitoring functions trip class design of the overload release UL/CSA ratings full-load current (FLA) for 3-phase AC motor at 480 V rated value at 600 V rated value contact rating of auxiliary contacts according to UL Short-circuit protection design of the fuse link for short-circuit protection of the main circuit with type of coordination 1 required with type of assignment 2 required for short-circuit protection of the auxiliary switch required for short-circuit protection of the auxiliary switch required Installation/ mounting/ dimensions	0.11 A CLASS 10E electronic 115 A 115 A B600 / R300 gG: 315 A gG: 315 A fuse gG: 6 A
at 220 V Protective and monitoring functions trip class design of the overload release UL/CSA ratings full-load current (FLA) for 3-phase AC motor at 480 V rated value at 600 V rated value contact rating of auxiliary contacts according to UL Short-circuit protection design of the fuse link for short-circuit protection of the main circuit — with type of coordination 1 required — with type of assignment 2 required for short-circuit protection of the auxiliary switch required Installation/ mounting/ dimensions mounting position	0.11 A CLASS 10E electronic 115 A 115 A B600 / R300 gG: 315 A gG: 315 A fuse gG: 6 A
at 220 V Protective and monitoring functions trip class design of the overload release UL/CSA ratings full-load current (FLA) for 3-phase AC motor at 480 V rated value at 600 V rated value contact rating of auxiliary contacts according to UL Short-circuit protection design of the fuse link for short-circuit protection of the main circuit — with type of coordination 1 required — with type of assignment 2 required for short-circuit protection of the auxiliary switch required for short-circuit protection of the auxiliary switch required Installation/ mounting/ dimensions mounting position fastening method	O.11 A CLASS 10E electronic 115 A 115 A 115 A B600 / R300 gG: 315 A gG: 315 A fuse gG: 6 A any stand-alone installation
at 220 V Protective and monitoring functions trip class design of the overload release UL/CSA ratings full-load current (FLA) for 3-phase AC motor at 480 V rated value at 600 V rated value contact rating of auxiliary contacts according to UL Short-circuit protection design of the fuse link for short-circuit protection of the main circuit — with type of coordination 1 required — with type of assignment 2 required • for short-circuit protection of the auxiliary switch required Installation/ mounting/ dimensions mounting position fastening method height	O.11 A CLASS 10E electronic 115 A 115 A B600 / R300 gG: 315 A gG: 315 A fuse gG: 6 A any stand-alone installation 106 mm
at 220 V Protective and monitoring functions trip class design of the overload release UL/CSA ratings full-load current (FLA) for 3-phase AC motor	O.11 A CLASS 10E electronic 115 A 115 A B600 / R300 gG: 315 A gG: 315 A fuse gG: 6 A any stand-alone installation 106 mm 70 mm
at 220 V Protective and monitoring functions trip class design of the overload release UL/CSA ratings full-load current (FLA) for 3-phase AC motor at 480 V rated value at 600 V rated value contact rating of auxiliary contacts according to UL Short-circuit protection design of the fuse link for short-circuit protection of the main circuit — with type of coordination 1 required — with type of assignment 2 required • for short-circuit protection of the auxiliary switch required Installation/ mounting/ dimensions mounting position fastening method height width depth	O.11 A CLASS 10E electronic 115 A 115 A B600 / R300 gG: 315 A gG: 315 A fuse gG: 6 A any stand-alone installation 106 mm 70 mm
at 220 V Protective and monitoring functions trip class design of the overload release UL/CSA ratings full-load current (FLA) for 3-phase AC motor at 480 V rated value at 600 V rated value contact rating of auxiliary contacts according to UL Short-circuit protection design of the fuse link for short-circuit protection of the main circuit — with type of coordination 1 required — with type of assignment 2 required • for short-circuit protection of the auxiliary switch required Installation/ mounting/ dimensions mounting position fastening method height width depth Connections/ Terminals product component removable terminal for auxiliary and control circuit	O.11 A CLASS 10E electronic 115 A 115 A 115 A B600 / R300 gG: 315 A gG: 315 A fuse gG: 6 A any stand-alone installation 106 mm 70 mm 124 mm
at 220 V Protective and monitoring functions trip class design of the overload release UL/CSA ratings full-load current (FLA) for 3-phase AC motor at 480 V rated value at 600 V rated value contact rating of auxiliary contacts according to UL Short-circuit protection design of the fuse link for short-circuit protection of the main circuit — with type of coordination 1 required — with type of assignment 2 required • for short-circuit protection of the auxiliary switch required Installation/ mounting/ dimensions mounting position fastening method height width depth Connections/ Terminals product component removable terminal for auxiliary and	O.11 A CLASS 10E electronic 115 A 115 A 115 A B600 / R300 gG: 315 A gG: 315 A fuse gG: 6 A any stand-alone installation 106 mm 70 mm 124 mm
at 220 V Protective and monitoring functions trip class design of the overload release UL/CSA ratings full-load current (FLA) for 3-phase AC motor	O.11 A CLASS 10E electronic 115 A 115 A 115 A B600 / R300 gG: 315 A gG: 315 A fuse gG: 6 A any stand-alone installation 106 mm 70 mm 124 mm Yes straight-through transformers
at 220 V Protective and monitoring functions trip class design of the overload release UL/CSA ratings full-load current (FLA) for 3-phase AC motor at 480 V rated value at 600 V rated value contact rating of auxiliary contacts according to UL Short-circuit protection design of the fuse link for short-circuit protection of the main circuit — with type of coordination 1 required — with type of assignment 2 required • for short-circuit protection of the auxiliary switch required Installation/ mounting/ dimensions mounting position fastening method height width depth Connections/ Terminals product component removable terminal for auxiliary and control circuit type of electrical connection • for main current circuit • for auxiliary and control circuit arrangement of electrical connectors for main current	O.11 A CLASS 10E electronic 115 A 115 A 115 A B600 / R300 gG: 315 A gG: 315 A fuse gG: 6 A any stand-alone installation 106 mm 70 mm 124 mm
at 220 V Protective and monitoring functions trip class design of the overload release UL/CSA ratings full-load current (FLA) for 3-phase AC motor	O.11 A CLASS 10E electronic 115 A 115 A 115 A B600 / R300 gG: 315 A gG: 315 A fuse gG: 6 A any stand-alone installation 106 mm 70 mm 124 mm Yes straight-through transformers screw-type terminals

for auxiliary contacts	
— solid	1x (0.5 4 mm²), 2x (0.5 2.5 mm²)
— solid or stranded	1x (0,5 4 mm²), 2x (0,5 2,5 mm²)
 finely stranded with core end processing 	1x (0.5 2.5 mm²), 2x (0.5 1.5 mm²)
for AWG cables for auxiliary contacts	2x (20 14)
tightening torque	
for auxiliary contacts with screw-type terminals	0.8 1.2 N·m
design of screwdriver shaft	Diameter 5 to 6 mm
size of the screwdriver tip	Pozidriv PZ 2
design of the thread of the connection screw	
of the auxiliary and control contacts	M3
Electrical Safety	
protection class IP on the front according to IEC 60529	IP20
touch protection on the front according to IEC 60529	finger-safe, for vertical contact from the front
Communication/ Protocol	
type of voltage supply via input/output link master	No
Electromagnetic compatibility	
conducted interference	
 due to burst according to IEC 61000-4-4 	2 kV (power ports), 1 kV (signal ports) corresponds to degree of severity 3
 due to conductor-earth surge according to IEC 61000-4-5 	2 kV (line to earth) corresponds to degree of severity 3
 due to conductor-conductor surge according to IEC 61000-4-5 	1 kV (line to line) corresponds to degree of severity 3
 due to high-frequency radiation according to IEC 61000- 4-6 	10 V in frequency range 0.15 to 80 MHz, modulation 80 % AM with 1 kHz
field-based interference according to IEC 61000-4-3	10 V/m
electrostatic discharge according to IEC 61000-4-2	6 kV contact discharge / 8 kV air discharge
Display	
display version for switching status	Slide switch
Approvals Certificates	

General Product Approval







Confirmation





For use in hazardous locations

Test Certificates

Marine / Shipping





Type Test Certificates/Test Report

Special Test Certificate





Marine / Shipping other Environment





Confirmation

Environmental Confirmations

Further information

Information on the packaging

https://support.industry.siemens.com/cs/ww/en/view/109813875

Information- and Downloadcenter (Catalogs, Brochures,...)

https://www.siemens.com/ic10

Industry Mall (Online ordering system)

https://mall.industry.siemens.com/mall/en/en/Catalog/product?mlfb=3RB3046-1XW1

Cax online generator

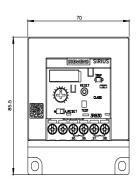
Service&Support (Manuals, Certificates, Characteristics, FAQs,...)

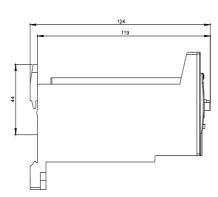
https://support.industry.siemens.com/cs/ww/en/ps/3RB3046-1XW1

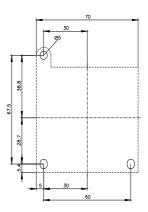
Image database (product images, 2D dimension drawings, 3D models, device circuit diagrams, EPLAN macros, ...)

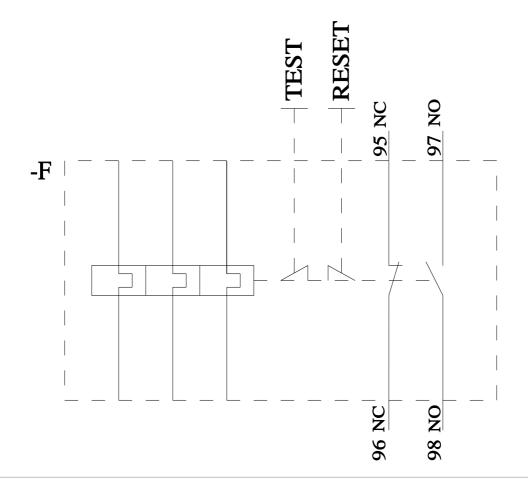
http://www.automation.siemens.com/bilddb/cax_de.aspx?mlfb=3RB3046-1XW1&lang=en

Further characteristics (e.g. electrical endurance, switching frequency)
http://www.automation.siemens.com/bilddb/index.aspx?view=Search&mlfb=3RB3046-1XW1&objecttype=14&gridview=view1









last modified: 3/11/2024 🖸